
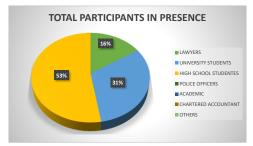
LESSON 18 - 05/04/2023

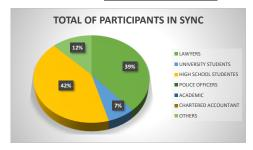




TOTAL	19
TOTAL PARTICIPANTS IN P	RESENCE
LAWYERS	3
UNIVERSITY STUDENTS	6
HIGH SCHOOL STUDENTES	10
POLICE OFFICERS	0
ACADEMIC	0
CHARTERED ACCOUNTANT	0
OTHERS	0



TOTAL	57
TOTAL OF PARTICIPANTS	IN SYNC
LAWYERS	22
UNIVERSITY STUDENTS	4
HIGH SCHOOL STUDENTES	24
POLICE OFFICERS	0
ACADEMIC	0
CHARTERED ACCOUNTANT	0
OTHERS	7

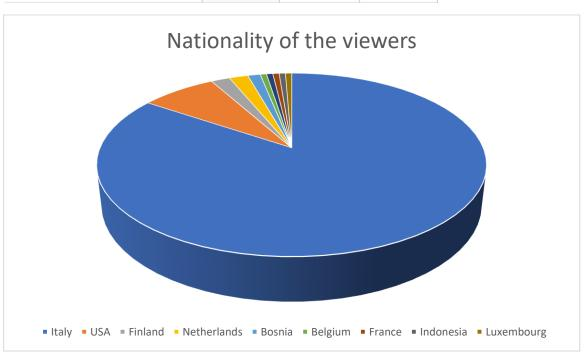


TOTAL	189
TOTAL PARTICIPANTS A	ASYNC
LAWYERS	0
UNIVERSITY STUDENTS	17
HIGH SCHOOL STUDENTES	86
POLICE OFFICERS	33
ACADEMIC	4
CHARTERED ACCOUNTANT	2
OTHERS	47



5 April – Website

B	Acquisizione		
Paese	Utenti ↓	Nuovi utenti	Sessioni
	161 % del totale: 100,00% (161)	121 % del totale: 100,00% (121)	198 % del totale: 100,00% (198)
1. Italy	136 (83,95%)	99 (81,82%)	170 (85,86%)
2. United States	12 (7,41%)	11 (9,09%)	14 (7,07%)
3. Finland	3 (1,85%)	3 (2,48%)	3 (1,52%)
4. Netherlands	3 (1,85%)	2 (1,65%)	3 (1,52%)
5. Bosnia & Herzegovina	2 (1,23%)	2 (1,65%)	2 (1,01%)
6. Belgium	(0,62%)	1 (0,83%)	1 (0,51%)
7. Cyprus	(0,62%)	0 (0,00%)	1 (0,51%)
8. France	(0,62%)	1 (0,83%)	1 (0,51%)
9. Indonesia	(0,62%)	1 (0,83%)	1 (0,51%)
10. Luxembourg	(0,62%)	1 (0,83%)	1 (0,51%)



5 April – Social Networks

	INSTAGRAM	
Reach accounts	Interactions	Total followers
668 (+186%)	66 (+120%)	260 (+3,1%)

TWITTER		
Impressions	Profile visitors	Engagements
60	0	2

LINKEDIN	
Visualizations	Impressions
106	185

Reach

Facebook Page reach (i)

